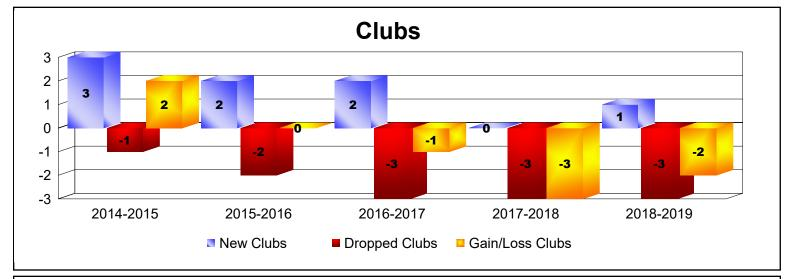
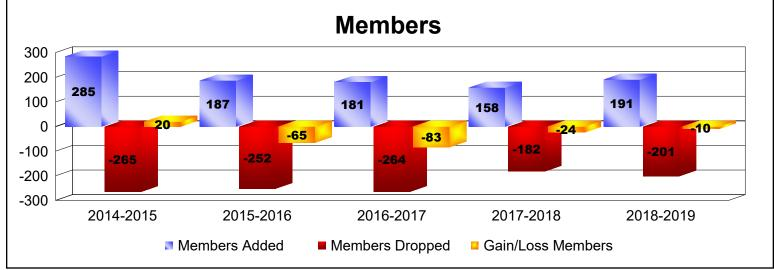
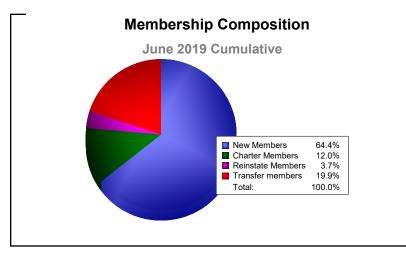
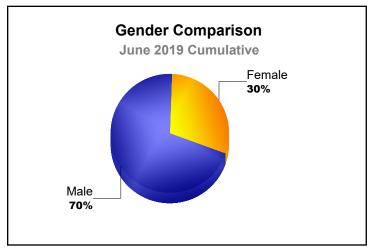
District 103CC As of June 2019 Cumulative

Year	New Clubs	Dropped Clubs	Gain/ Loss Clubs	New Members	Charter Members	Reinstate Members	Transfer Members	Total Member Added	Total Members Dropped	Gain/ Loss Members
2014-2015	3	-1	2	154	77	10	44	285	-265	20
2015-2016	2	-2	0	105	42	8	32	187	-252	-65
2016-2017	2	-3	-1	107	43	14	17	181	-264	-83
2017-2018	0	-3	-3	135	0	4	19	158	-182	-24
2018-2019	1	-3	-2	123	23	7	38	191	-201	-10
Average	2	-2	-1	125	37	9	30	200	-233	-32









MBR0065 Page 1 of 1 10/23/2019 1:29:17PM